

Cambridge International Examinations

Cambridge International General Certificate of Secondary Education

CANDIDATE NAME		
CENTRE NUMBER	CANDIDATE NUMBER	

723596131

CAMBRIDGE INTERNATIONAL MATHEMATICS

0607/51

Paper 5 (Core) May/June 2016

1 hour

Candidates answer on the Question Paper.

Additional Materials: Graphics Calculator

READ THESE INSTRUCTIONS FIRST

Write your Centre number, candidate number and name on all the work you hand in.

Write in dark blue or black pen.

Do not use staples, paper clips, glue or correction fluid.

You may use an HB pencil for any diagrams or graphs.

DO NOT WRITE IN ANY BARCODES.

Answer **all** the questions.

You must show all relevant working to gain full marks for correct methods, including sketches.

In this paper you will also be assessed on your ability to provide full reasons and communicate your mathematics clearly and precisely.

At the end of the examination, fasten all your work securely together.

The total number of marks for this paper is 24.

This document consists of 8 printed pages.




Answer **all** the questions.

INVESTIGATION

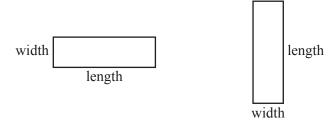
DIVIDING RECTANGLES

This investigation looks at the connections between the rectangles made by dividing one rectangle into two smaller rectangles.



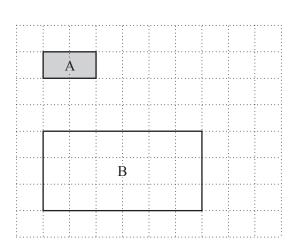
In this investigation

• the length of a rectangle is always longer than its width



- the length and width of a rectangle are always a whole number of units
- the scale factor of any enlargement is greater than 1.
- 1 In the diagrams below, rectangle B is an enlargement of rectangle A.

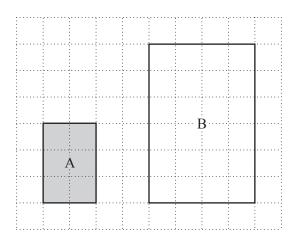
(a)



Write down the scale factor of this enlargement.

.....

(b)




Write down the scale factor of this enlargement.

.....

(c)





NOT TO SCALE


For this pair of rectangles, the scale factor is 10.

Work out the length of rectangle B.

.....

(d)





NOT TO SCALE

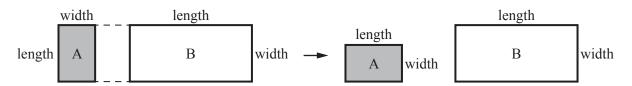
Work out the length of rectangle B.

.....

2 A rectangle is cut into two smaller rectangles, A and B.

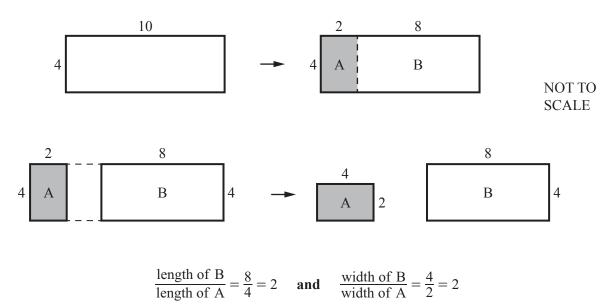


When B is an enlargement of A, the original rectangle is called a *scale-rectangle*.



Example

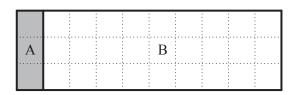
A 4 by 10 rectangle is cut as shown.



So B is an enlargement of A with scale factor 2.

This means that the rectangle with dimensions 4 by 10 is a scale-rectangle with a factor of 2.

(a)

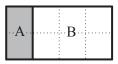


The diagram shows a 3 by 10 rectangle.

This is a *scale-rectangle*.

Show that it has a factor of 3.

(b)

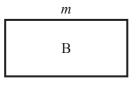


The diagram shows a 2 by 4 rectangle.

Is this a *scale-rectangle*?

Write Yes or No and give reasons for your answer.

(c) 3 m 21 A B A 3



NOT TO SCALE

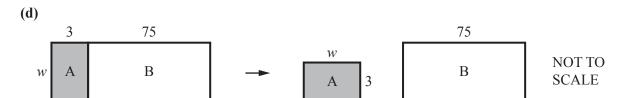
The diagram shows a *scale-rectangle* with a factor of 7.

(i) Find m.

.....

(ii) Write down the dimensions of the *scale-rectangle*.

..... by



The diagram shows a *scale-rectangle* with a factor of 5.

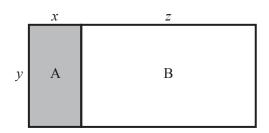
(i) Find w.

.....

(ii) Write down the dimensions of the *scale-rectangle*.

..... by

3



The diagram shows a *scale-rectangle* with a factor of *n*.

- (a) When x = 2 and n = 6,
 - (i) work out y,

.....

(ii) find z,

.....

(iii) complete this statement with a number,

$$z = \dots \times x$$

(iv) write down the connection between your answer to part (iii) and the factor, n.

(b)	When	x = 2	and $z =$	= 18.
------------	------	-------	-----------	-------

(i)	find	n
\ . .	, iiiu	II.

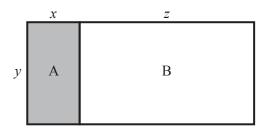
(ii) work out the dimensions of this *scale-rectangle*.

Uy

(c) Use your answers to **part** (a) and **part** (b) to complete the second and third rows of the table. Complete the remaining rows of the table.

n	x	у	Z	Dimensions
2	2	4	8	4 by 10
6	2			by
	2		18	by
5	7			by
	1	4	16	4 by 17
	5		20	by

4



The diagram shows a *scale-rectangle* with a factor of n.

(a) Work out the dimensions of this *scale-rectangle* in terms of n and x.

 bv	 	 	 	_	 	 _

(b) Show that, for any *scale-rectangle*, its dimensions are in the ratio

width: length =
$$n: n^2 + 1$$
.

Permission to reproduce items where third-party owned material protected by copyright is included has been sought and cleared where possible. Every reasonable effort has been made by the publisher (UCLES) to trace copyright holders, but if any items requiring clearance have unwittingly been included, the publisher will be pleased to make amends at the earliest possible opportunity.

To avoid the issue of disclosure of answer-related information to candidates, all copyright acknowledgements are reproduced online in the Cambridge International Examinations Copyright Acknowledgements Booklet. This is produced for each series of examinations and is freely available to download at www.cie.org.uk after the live examination series.

Cambridge International Examinations is part of the Cambridge Assessment Group. Cambridge Assessment is the brand name of University of Cambridge Local Examinations Syndicate (UCLES), which is itself a department of the University of Cambridge.